DUTY MASTER ALTERNATING CURRENT MOTORS

SQUIRREL-CAGE INDUCTION

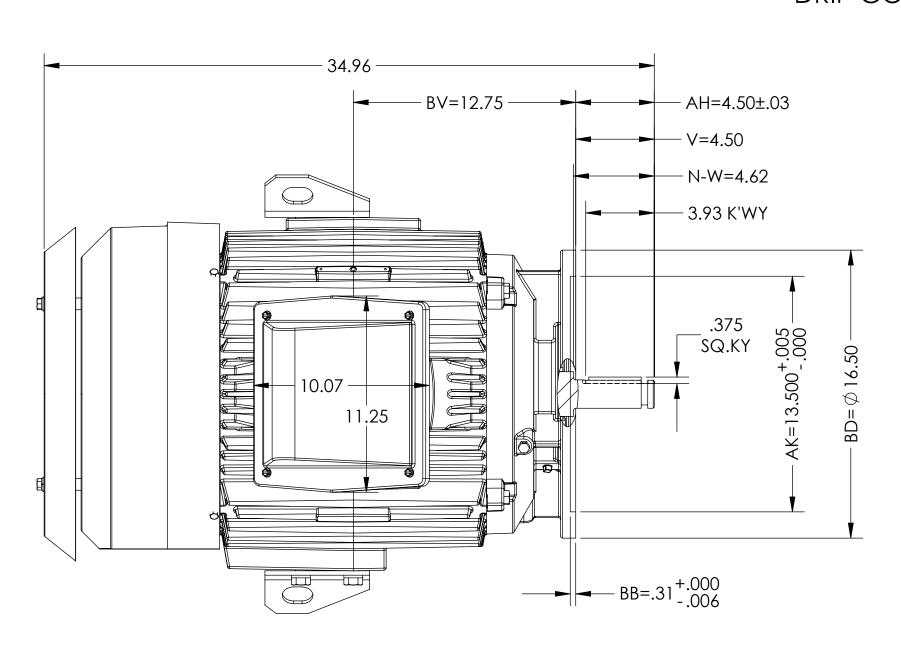
ENCLOSURE: TOTALLY ENCLOSED

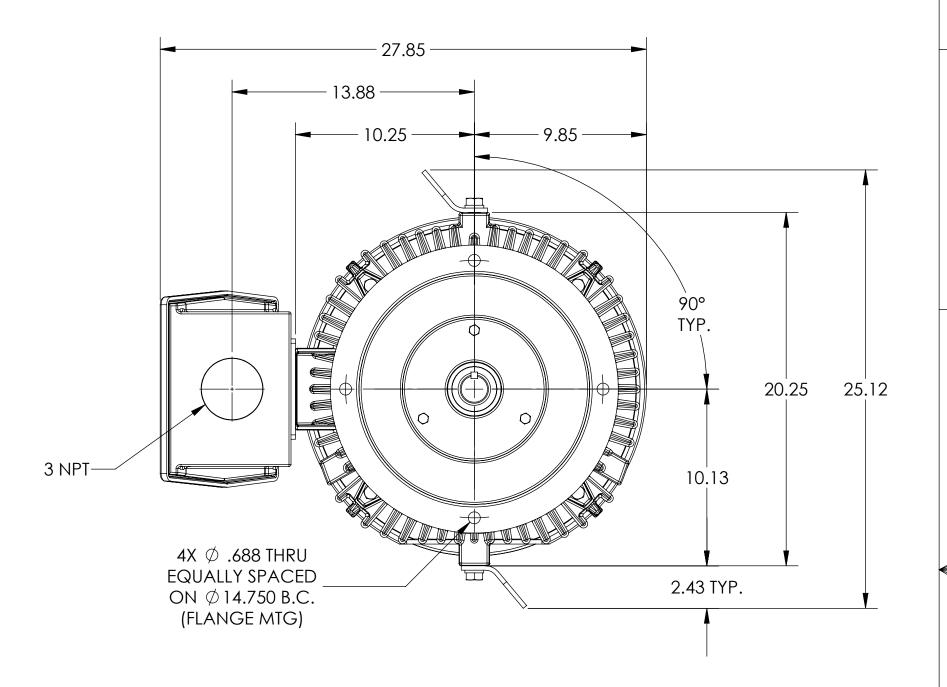
MOUNTING: FOOTLESS, V-1

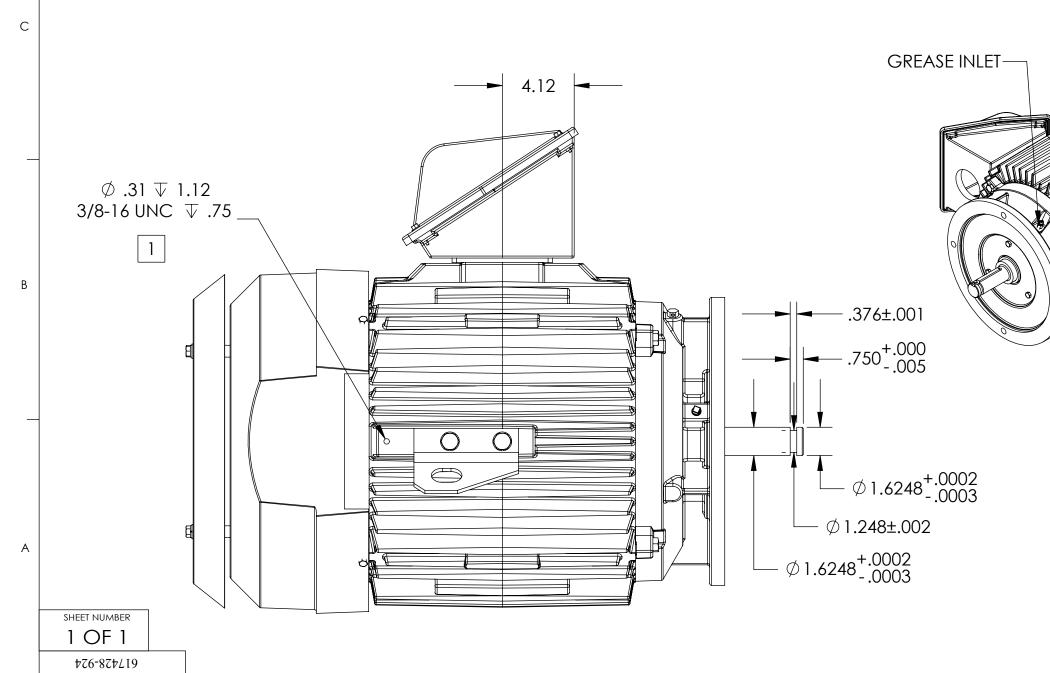
FRAME E364/365HP CAST IRON C/BOX VERTICAL LIFTING MEANS DRIP COVER

COOLING: FAN COOLED

ENCLOSURE ENHANCEMENT: SEVERE DUTY







-GREASE INLET -V-RING SLINGER BOTH ENDS

1 FRAME GROUND PROVIDED ONLY WHEN SPECIFIED

WEIGHT=900 LBS $\pm 15\%$ DEPENDING ON RATING.

IF MOUNTING CLEARANCE DETAILS ARE REQUIRED, CONSULT FACTORY.

MAXIMUM PERMISSIBLE SHAFT RUNOUT WHEN MEASURED AT END OF STANDARD SHAFT EXTENSION IS .002 T.I.R.

FACE RUNOUT & ECCENTRICITY RUNOUT = .006 T.I.R. MAX.

DIMENSIONS ARE IN INCHES

CUSTOMER IS RESPONSIBLE FOR DETERMINING THAT MOTOR PERFORMANCE IS SUITABLE IN THE APPLICATION.

REV. DESC: NOTE FRAME GRD HOLE PROVIDED ONLY WHEN SPECIFIED				
REV: A	VERSION: 01	REVISED: 03:22:45 06/11/2024	TDR: 000001234366	
MODEL NO. 617428-924				E2(A/2(SIID TEEC
BY:RAGGDM C				E364/365HP TEFC

_DOR C V-1 FTLS - CAST IRON C/BOX